IBKRWEBINARS.COM





September 27, 2022

WisdomTree Europe

Innovative Ways of Decarbonizing the World: How Creating A Circular Economy Can Help Achieve Climate Change Goals

Mobeen Tahir

CFA, Director,
Macroeconomic Research &
Tactical Solutions
WisdomTree Europe

Exchange and Industry Sponsored Webinars are presented by unaffiliated third parties. Interactive Brokers LLC is not responsible for the content of these presentations. You should review the contents of each presentation and make your own judgment as to whether the content is appropriate for you. Interactive Brokers LLC does not provide recommendations or advice. This presentation is not an advertisement or solicitation for new customers. It is intended only as an educational presentation.

IBKRWEBINARS.COM





Disclosure:

Options involve risk and are not suitable for all investors. For information on the uses and risks of options, you can obtain a copy of the Options Clearing Corporation risk disclosure document titled <u>Characteristics and Risks of Standardized Options</u> by calling (312) 542-6901.

Futures are not suitable for all investors. The amount you may lose may be greater than your initial investment. Before trading futures, please read the CFTC Risk Disclosure. For a copy visit interactive brokers.com.

There is a substantial risk of loss in foreign exchange trading. The settlement date of foreign exchange trades can vary due to time zone differences and bank holidays. When trading across foreign exchange markets, this may necessitate borrowing funds to settle foreign exchange trades. The interest rate on borrowed funds must be considered when computing the cost of trades across multiple markets.

The Order types available through Interactive Brokers LLC's Trader Workstation are designed to help you limit your loss and/or lock in a profit. Market conditions and other factors may affect execution. In general, orders guarantee a fill or guarantee a price, but not both. In extreme market conditions, an order may either be executed at a different price than anticipated or may not be filled in the marketplace.

There is a substantial risk of loss in trading futures and options. Past performance is not indicative of future results.

Any stock, options or futures symbols displayed are for illustrative purposes only and are not intended to portray recommendations.

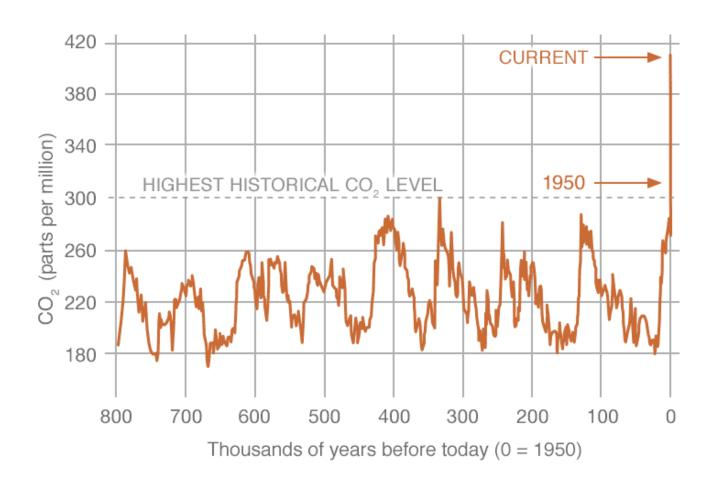
- •IRS Circular 230 Notice: These statements are provided for information purposes only, are not intended to constitute tax advice which may be relied upon to avoid penalties under any federal, state, local or other tax statutes or regulations, and do not resolve any tax issues in your favor.
- •Interactive Brokers LLC is a member of NYSE FINRA SIPC

Innovative ways of decarbonising the world: How creating a circular economy can help achieve climate change goals

September 2022

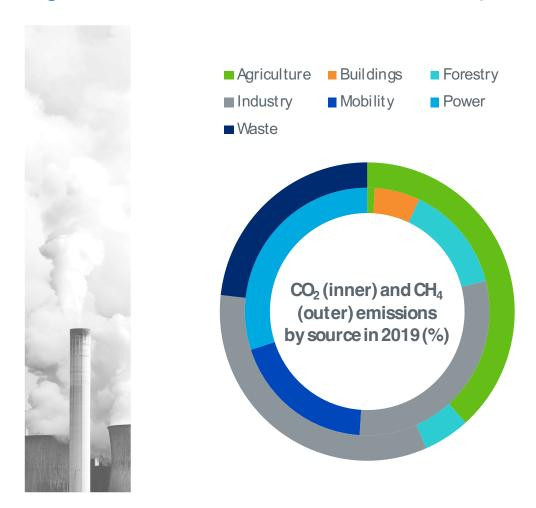


The world has a carbon problem



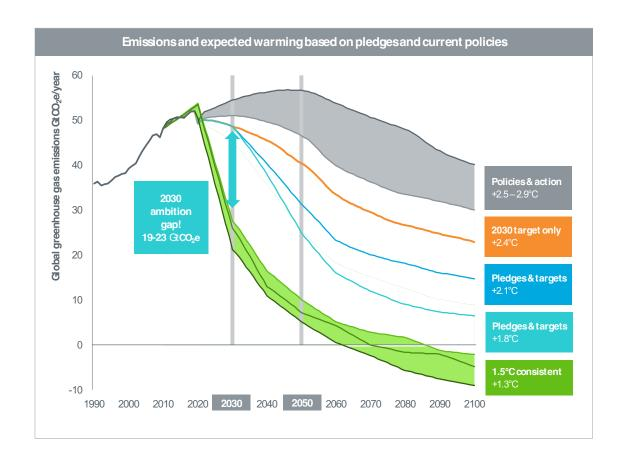
Source: NASA Global Climate Change, 2022.

Reducing carbon and methane emissions is key in achieving net zero



Source: McKinsey & Company, "The net-zero challenge: Accelerating decarbonisation worldwide", published 25th January 2022, McKinsey EMIT database.

This decade is critical in limiting global warming to 1.5°C



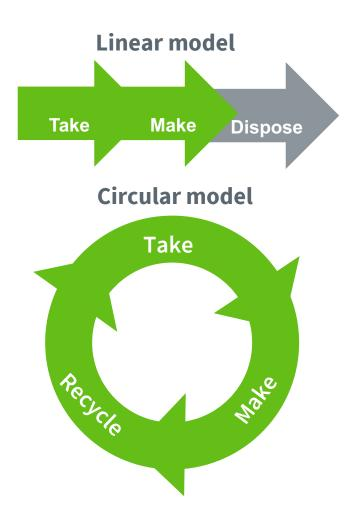
Source: Climate Action Tracker project, Climate Analytics and NewClimate Institute.

CO2e, a carbon dioxide equivalent, is a metric measure used to compare the emissions from various greenhouse gases on the basis of their global-warming potential (GWP), by converting amounts of other gases to the equivalent amount of carbon dioxide with the same global warming potential. GtCO2e is gigatonnes of CO2 equivalent.

1. The remaining carbon budget indicates how much CO2 could still be emitted while keeping warming below a specific temperature level. A figure which can vary by 220 GtCO2 or more if you factor in action on non-CO2 emissions such as methane.

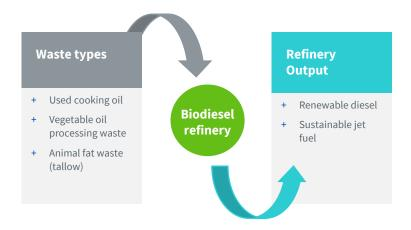
Forecasts are not an indicator of future performance and any investments are subject to risks and uncertainties.

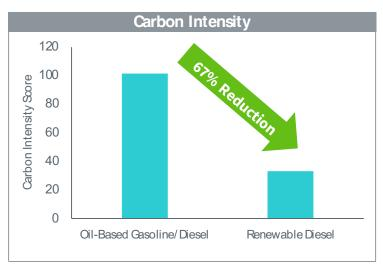
Transition to a circular economy is one of the key prerequisites in achieving net zero climate target



Source: WisdomTree, 2022.

Renewable diesel – decarbonisation potential and opportunity



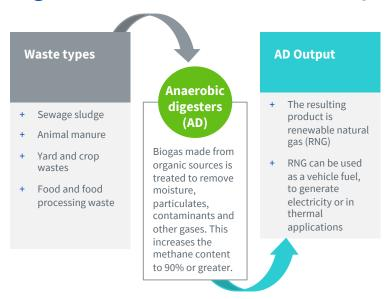


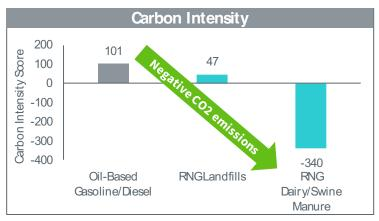
Source: WisdomTree, TortoiseEcofin; BloombergNEF, "Global Renewable Fuel Projects Tracker" published on 28th March 2022; U.S. Department of Energy, https://afdc.energy.gov/fuels/emerging_hydrocarbon.html; Statista, https://www.statista.com/statistics/282774/global-product-demand-outlook-worldwide/; California Air Resources Board; Neste Capital Markets Day 2021. Chart: California Air Resources Board, 28 February 2022, data available at https://www.arb.ca.gov/resources/documents/lcfs-pathway-certified-carbon-intensities. Carbon Intensity (CI) Score figures represent the average of all CI scores for the selected facilities covered in the "Current Fuel Pathways" spreadsheet.

1. CI score measures grams of CO₂ equivalent emitted per megajoule of energy.

Forecasts are not an indicator of future performance and any investments are subject to risks and uncertainties.

Renewable natural gas (RNG) - decarbonisation potential

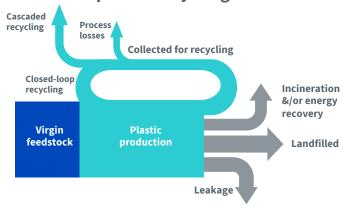




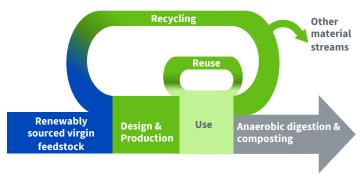
Source: WisdomTree, TortoiseEcofin; BloombergNEF, "Renewable Natural Gas Database - LiveSheet (1.1)" published on 22nd March 2022; EPA, "An overview of renewable natural gas from biogas" published in July 2020. **CAGR** is compound annual growth rate. **RFS** is renewable fuel standard. **LCFS** is the low carbon fuel standard. **Chart:** California Air Resources Board, 28 February 2022, data available at https://ww2.arb.ca.gov/resources/documents/lcfs-pathway-certified-carbon-intensities. Carbon Intensity (CI) Score figures represent the average of all CI scores for the selected facilities covered in the "Current Fuel Pathways" spreadsheet.

Recycling – decarbonisation potential and opportunity

The linear plastic system and the opportunity for plastic recycling

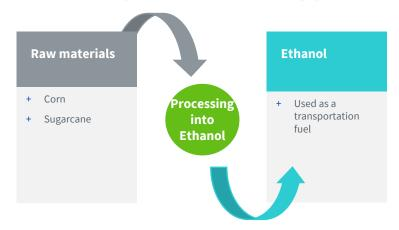


A circular economy for plastic



Source: The linear plastic system and a circular economy for plastic illustration: World Economic Forum, Ellen MacArthur Foundation, McKinsey & Company, "A new plastics economy: rethinking the future of plastics (2016)".

Ethanol – decarbonisation potential and opportunity







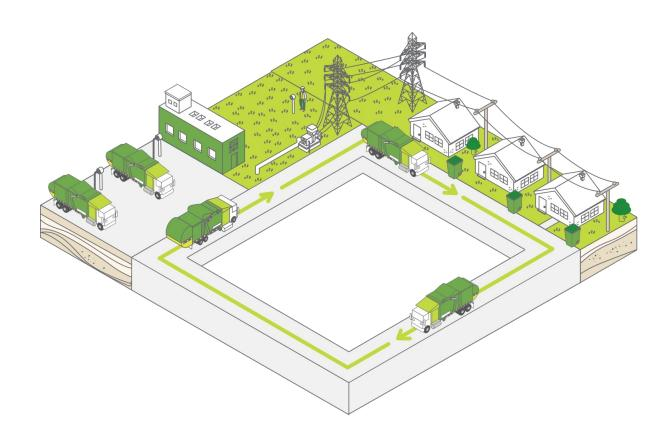
Source: WisdomTree, TortoiseEcofin.

Neste's renewable diesel has close ties with French fries



Source: Neste.com, 2022.

Waste Management Inc renews methane emissions from landfills



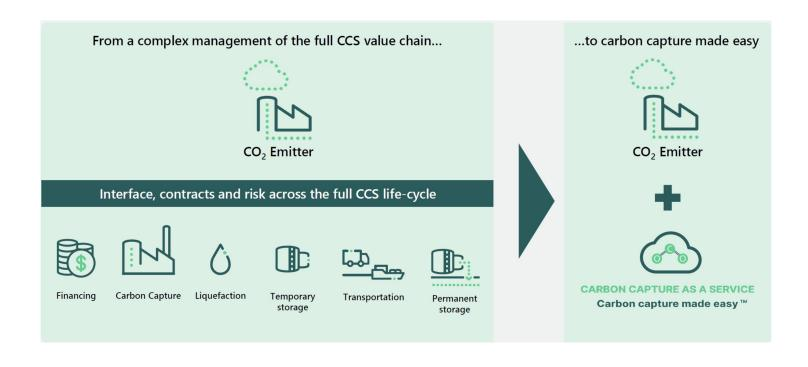
Source: Waste Management Inc, 2022.

Loop Industries Inc recycles the 'unrecyclable'



Source: Loop Industries, 2022.

Aker is offering carbon capture as a service



Source: https://akercarboncapture.com/, 2022.

Recent legislation and policy initiatives are creating strong tailwinds for the decarbonisation megatrend – the EU perspective



Source: European Commission website, "Renewable energy directive"; European Parliament website, "Revision of the Energy Taxation Directive: Fit for 55 package"; European Commission website, "National energy and climate plans (NECPs)"; European Commission, "Circular Economy Action Plan"; European Commission website, "EU taxonomy for sustainable activities".





Disclaimer

Marketing communications issued in the European Economic Area ("EEA"): This document has been issued and approved by WisdomTree Ireland Limited, which is authorised and regulated by the Central Bank of Ireland.

Marketing communications issued in jurisdictions outside of the EEA: This document has been issued and approved by WisdomTree UK Limited, which is authorised and regulated by the United Kingdom Financial Conduct Authority.

WisdomTree Ireland Limited and WisdomTree UK Limited are each referred to as "WisdomTree" (as applicable). Our Conflicts of Interest Policy and Inventory are available on request.

For professional clients only. Past performance is not a reliable indicator of future performance. Any historical performance included on this document may be based on back testing. Back testing is the process of evaluating an investment strategy by applying it to historical data to simulate what the performance of such strategy would have been. Back tested performance is purely hypothetical and is provided on this document solely for informational purposes. Back tested data does not represent actual performance and should not be interpreted as an indication of actual or future performance. The value of any investment may be affected by exchange rate movements. Any decision to invest should be based on the information contained in the appropriate prospectus and after seeking independent investment, tax and legal advice. These products may not be available in your market or suitable for you. The content of this document does not constitute investment advice nor an offer for sale nor a solicitation of an offer to buy any product or make any investment.

An investment in Exchange Traded Products is dependent on the performance of the underlying index, less costs, but it is not expected to match that performance precisely. ETPs involve numerous risks including among others, general market risks relating to the relevant underlying index, credit risks on the provider of index swaps utilised in the ETP, exchange rate risks, interest rate risks, inflationary risks, liquidity risks and legal and regulatory risks.

This document may contain forward looking statements including statements regarding our belief or current expectations with regards to the performance of certain assets classes and/or sectors. Forward looking statements are subject to certain risks, uncertainties and assumptions. There can be no assurance that such statements will be accurate and actual results could differ materially from those anticipated in such statements. Therefore, readers are cautioned not to place undue reliance on these forward-looking statements.

This document may contain independent market commentary prepared by WisdomTree based on publicly available information. Although WisdomTree endeavours to ensure the accuracy of the content in this document, WisdomTree does not warrant or guarantee its accuracy or correctness. Any third party data providers used to source the information in this document make no warranties or representation of any kind relating to such data. Where WisdomTree has expressed its own opinions related to product or market activity, these views may change. Neither WisdomTree, nor any affiliate, nor any of their respective officers, directors, partners, or employees accepts any liability whatsoever for any direct or consequential loss arising from any use of this document or its contents